

# **Contents**

| Introduction to Kemppi's robotic offering            | 5  |
|--|----|
| Kemppi – globally local                              | 6  |
| Superior arc performance                             | 8  |
| Intuitive user interface                             | 10 |
| Traceable high-performance robotic welding           | 12 |
|  |    |
|  |    |
| Automated functions for robotic welding              | 14 |
| Seam tracking (TAST)                                 | 15 |
| Arc ignition (TSI)                                   | 15 |
| Seam searching (Touch Sense)                         | 15 |
| Gas flow measurement                                 | 15 |
| Collision detection                                  | 15 |
|  |    |
|  |    |
| MAX and Wise special welding processes and functions | 17 |
| WiseFusion   | 18 |
| WisePenetration+                                     | 19 |
| WiseThin+  | 20 |
| WiseRoot+  | 21 |
| WiseSteel  | 22 |
| Reduced Gap Technology (RGT) solution                | 23 |
| MAX Speed  | 24 |
| MAX Position   | 25 |
| MAX Cool   | 26 |

| AX MIG Welder                     | 28  |
|-----------------------------------|-----|
| System overview                   | _28 |
| Power sources                     | 30  |
| Cooling unit                      | 31  |
| Wire feeders                      | 32  |
| Robot connectivity modules        |     |
| Interconnection cables            | 36  |
| Wire conduits                     | 37  |
| Wire spool                        |     |
| System configurations             | 40  |
| AX MIG Welder for Steel           | 42  |
| AX MIG Welder for Stainless Steel |     |
| AX MIG Welder for Aluminum        |     |
| Contact information               | 48  |



## Introduction

Kemppi develops and offers cutting edge solutions for robotic and automated arc welding applications.

We offer arc welding equipment for highly efficient and cost-effective robotic welding applications, ranging from thin sheet products to heavy plates, and from mild and stainless steel to aluminum applications.

Our complete process packages consist of a modern power source, a reliable wire feeder, a robust welding gun, clever connection cable solutions and a complete offering of process related accessories.

With Kemppi's unique MAX and Wise special welding processes, you can reach new levels of productivity in robotic welding. Application specific solutions are available to help you win a competitive edge over your competitors. Our intense research and development of the welding processes guarantees the best support for every Kemppi customer today and in the future, during the entire life cycle of the robotic arc welding system.

Kemppi solutions can be selected from different technology and cost levels, and thus the solution you choose always provides the best value for the investment – without compromising quality.

Kemppi arc welding solution packages are easy to install and work perfectly with all well-known robot brands. Our solutions can utilize all common modern fieldbus protocols for communication between the robot controller and the power source. An analogue interface is also available for retrofit cases.























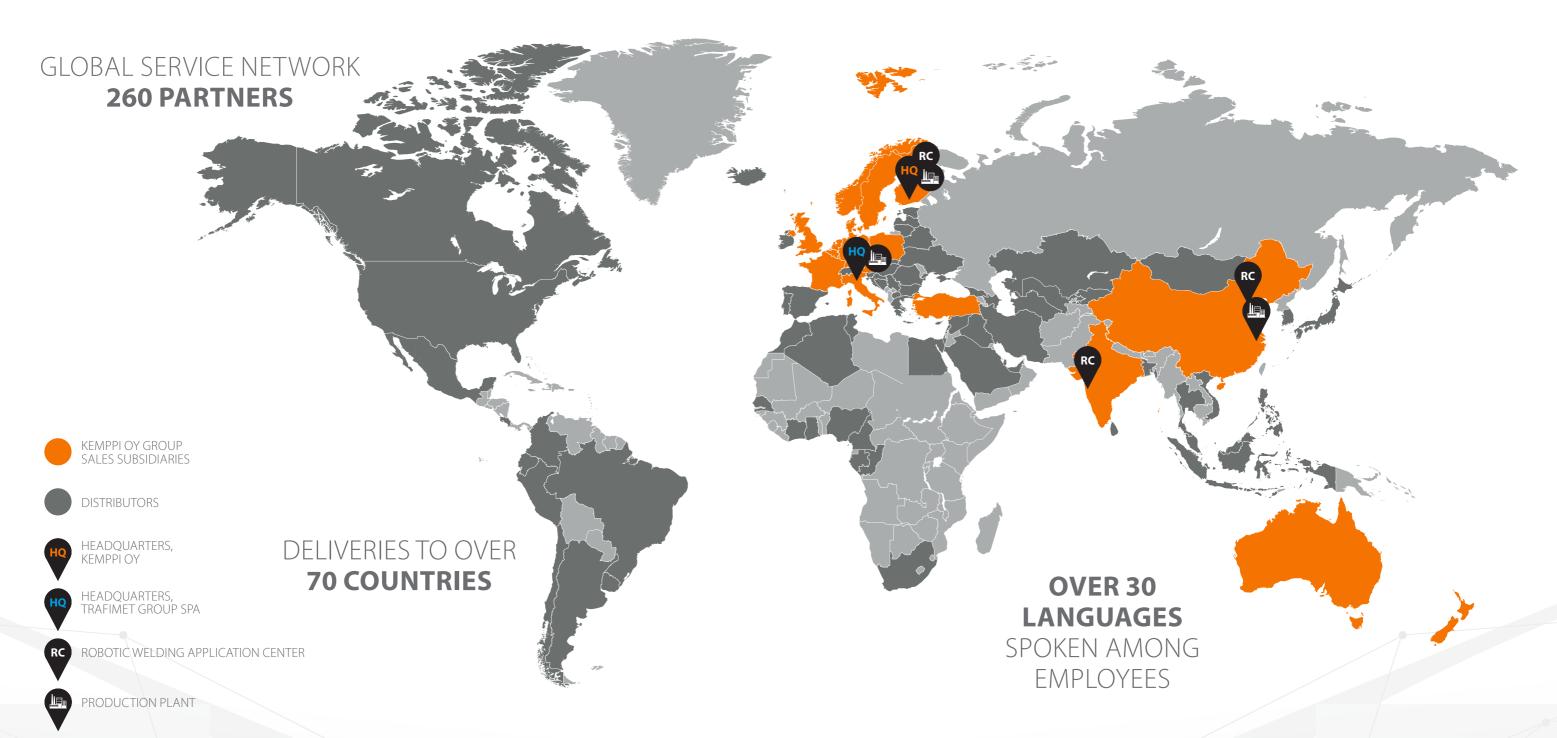
Also with CANOpen and ModBus.

# Kemppi

# Globally local

Kemppi's business operates globally. The company headquarters and main production units are located in Finland. Kemppi sales organizations are established in Finland, Sweden, Norway, Denmark, Germany, France, United Kingdom, Netherlands, Poland, Italy, Australia, India, and China. Kemppi also has representatives in more than 60 countries who are responsible for country-based product distribution, sales, and customer service.

For a full list of Kemppi sales companies, distributors and dealers, visit www.kemppi.com





# **Superior arc** performance

With Kemppi MAX and Wise special welding processes, you can increase quality and productivity by reducing spatter, ensuring consistent penetration, increasing speed, optimizing heat input, and preventing magnetic blow. It is the ideal solution for every application – be it steel, stainless steel or aluminum.

For more details, see the "MAX and Wise special welding processes and functions" section.

#### SPECIAL PROCESSES AND FUNCTIONS





















Increase productivity and quality. Use the special process MAX Position for position welding, or maximize your productivity with MAX Speed. WiseSteel reduces magnetic blow and increases penetration.



Aluminum (Al)

The Kemppi's Double Pulse process is perfect for aluminum welding. High-quality welding with maximized productivity.



Stainless Steel (Ss)

MAX Speed offers excellent productivity for Ss welding. WiseThin+ is the perfect selection for thin materials.



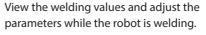
# **Intuitive** user interface

A new intuitive user interface gives the user a very simple way to navigate, set and alter all parameters and functions. Start your welding experience with Weld Assist to find welding parameters and optimal welding speed for the robot. Connect your device to WeldEye ArcVision and start data collection. Save dWPS to channels and monitor your weld quality in real-time during welding.

The user can use the View Menu to navigate to different sections of the user interface like Home, Memory Channels, Welding Parameters, Tools, Settings and many more. The Welding Parameters view can be used to set a wide array of welding parameters that help in achieving just the right weld. Previously completed welds can be viewed in Weld History and Logbook can be used to track the event log.

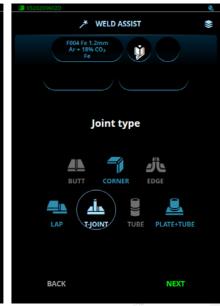
The user interface can be accessed on any device with a web browser. For example, a mobile phone, tablet, laptop, or any other industrial PC.







Intuitive view to adjust the parameters on welding channels.



Weld Assist is an easy and fast way to find parameters while the robot is welding.







# Traceable high-performance robotic welding

The Kemppi AX MIG Welder brings powerful performance and maximum productivity potential to your robotic welding system. Enjoy easy integration and ensure repeatable, high-quality welds with high-performance arc welding applications.

With a 400 or 500 A power source and robotic wire feeder, the AX MIG Welder thrives in 24/7 high-intensity automated welding applications. Need more? Activate MAX or Wise arc performance processes to increase speed, lower heat input, and increase penetration for challenging robotic welding applications or demanding production targets.

The AX MIG Welder is easy to integrate into your robotic welding system. With a comprehensive set of connectivity options, it offers new ways to get the most out of your arc welding robot. The AX MIG Welder has an intuitive remote control user interface designed by the world's leading UX team. It's easy to use and can be accessed anywhere on your laptop or mobile device through a web browser.

Weld Assist helps anyone find the right welding parameters quickly, and Industry 4.0 monitoring can be added for improved traceability and transparent reporting on key robotic welding performance metrics.

Ensure repeatable, high-quality welds from your arc welding robot with fine-tuned ignition and a precise seam tracking signal. Touch Sense is used to determine the location of the weld seam in relation to the robot, and the Through Arc Seam Tracking (TAST) feature helps the robotic welding system correct the welding path if there are deviations in the joint. There is also a gas flow sensor and collision detection available.

Adding an AX MIG Welder to your robotic welding system is easy. It's the best way to get high-quality automated welds and the latest welding connectivity features.

WeldEye, a universal software solution for managing welding production is available for robotic welding too. A balanced combination of software, hardware, and service meets the needs of wide-ranging industries and welding-related tasks.

WeldEye, as a cloud service, provides a simple way to control your welding production and quality anywhere in the world, regardless of your location. It reduces overhead costs by simplifying your documentation process and reducing the repair rate. The software is available globally.







The power source sends arc length and stick-out length to the robot as one value. The robot uses this value to keep stick-out length stable and welding on the right path. Robot weaving is needed for seam positioning.

This function is used when taught welding path is not accurate with respect to the actual seam. For example, when welding big workpieces in shipyards, machinery industry, power plant industry, etc.



### Touch Sense Ignition (TSI)

Touch Sense Ignition (TSI) enables a reliable, non-short-circuit ignition, which minimizes the amount of weld spatter and reduces the need for post-weld cleaning.



### **Touch Sensing**

With the touch sensing function, a robot can find the start and/or end point of the seam.

The principle is that the power source directs the search voltage to the welding wire or gas nozzle (50-200V). When the wire or nozzle touches a grounded workpiece, the robot receives a message about the touch and saves the position.



#### **Collision Detection**

The Collision Detection function of the power source transmits the message from the collision detector via the connector of the wire feeder to the robot's fieldbus or I/O card, if an optional I/O card is used. This function requires a collision sensor mounted on the robot's flange.



#### Gas Flow measurement

The gas flow meter monitors the gas flow during welding and notifies the robot immediately if the gas flow falls below the limit value.



# **MAX and Wise special** welding processes and functions

Achieve a competitive edge with Kemppi's welding application software. These solutions are designed to make the welding equipment perform optimally at any work, and the welding curves are optimized for robotic welding.

For automation, Kemppi offers multiple advanced functions: WiseFusion, WisePenetration+, WiseSteel and MAX Position. With these functions you can perform better on everyday welding tasks. If you like to guarantee excellent penetration and low heat input as well as speed up welding in any position, choose Wise and MAX functions.

For elimination of unwanted effects of stick-out length variations during welding, choose WisePenetration+. This function enables use of Kemppi's Reduced Gap Technology (RGT) which can reduce welding time and costs radically in thick plate welding applications.

In short-circuit transfer, WiseSteel adaptively improves the arc stability, thus providing better out-of-position welding capabilities. Moreover, micropulsing of the current and voltage in spray transfer mode constricts the arc which increases travel speed by up to 30%.

MAX Position is optimized for vertical up fillet welds with 4-12 mm plate thicknesses, and it works in high and low welding power cycles. High power ensures enough penetration and low power cooling of the weld pool. As a result, the weld

pool is easier to control in challenging welding positions. In addition to functions, Kemppi offers multiple advanced Wise and MAX processes: WiseRoot+, WiseThin+, MAX Speed and MAX Cool.

WiseRoot+ is designed for welding of root passes of pipes or plates with higher speed and high quality.

WiseThin+ is developed for thin sheet applications where you get an easily controllable and stable arc as well as faster welding speed in any welding position.

MAX Cool operates in a short-circuiting range, providing accurate current control during a short circuit. After a short circuit, the forming pulse produces appropriate heat in the weld pool.

The MAX Speed welding process operates in the spray arc area and uses high frequency and low amplitude pulsing. The outcome is a short and energy-dense arc that produces clean and high-quality welds faster, elevating welding production and lowering labor and welding costs.

| Special Welding Process / Function | AX Synergic | AX Pulse | AX Pulse+ |
|------------------------------------|-------------|----------|-----------|
| MAX Speed                          | •           | •        | •         |
| MAX Cool                           | •           | •        | •         |
| MAX Position                       |             | •        | •         |
| WiseSteel                          | •           | •        | •         |
| WiseFusion                         | •           | •        | •         |
| WisePenetration+                   | •           | •        | •         |
| WiseThin+                          |             |          | •         |
| WiseRoot+                          |             |          | •         |


#### WiseFusion




The WiseFusion optimized welding function produces a very narrow and energy dense welding arc, making welding faster and heat input lower. A focused penetration area allows for welding narrow and deep grooves. WiseFusion results in excellent penetration without the risk of undercut. A narrower arc also facilitates weld pool control in position welding. WiseFusion ensures optimum arc length, which eliminates the need for constant parameter settings. Adaptive and automatic arc length regulation always keeps the arc within the short circuit boundaries and raises your arc-on time.

#### **BENEFITS**

- · Higher welding speed
- Lower heat input resulting in less distortion and better mechanical properties of the weld
- Possibility to weld narrower and deeper grooves
- Excellent weld pool control in position welding
- Easy to weld in all positions
- Automatic arc length control granting always the right parameters
- Easy to use
- Uniform weld quality



VS



1-MIG

1-MIG with WiseFusion





#### MORE WELD

Gives better fusion of materials resulting in proper penetration, increased welding speed and less distortion on the workpiece. Improves productivity and quality.

#### LOWER HEAT INPUT

Than in traditional MIG/MAG welding processes, delivering savings in rework costs.

### Ordering code Description WiseFusion AX30000 WiseFusion R

#### WisePenetration+




The WisePenetration+ optimized welding function is designed to keep welding current and thus penetration invariable regardless of the changes in stick-out length in manual welding. Normally in MIG/MAG welding, the power to the weld pool is changing as the welder or weld piece dictates the distance between the joint and welding gun nozzle. These deviations may result in quality issues such as lack of fusion, incomplete or inconsistent penetration, changes in weld profile and of course welding spatter. WisePenetration+ solves these issues and reduces the need for post-grinding and repair work. It prevents the current from dropping down by actively adjusting wire feeding. This helps to keep the weld mechanical properties on a desired level and prevents welding defects. The user sets the desired current level, and with the help of WisePenetration+, the current level does not drop below this level when stick-out length increases.

#### **BENEFITS**

Ensured penetration even in case of:

- Narrow structures where visibility of the arc is a problem
- Limited visibility or accessibility
- Position welding
- Difficult-to-weld joints



|                  | Ordering code | Description        |
|------------------|---------------|--------------------|
| WisePenetration+ | AX20000       | WisePenetration+ R |

#### WiseThin+



WiseThin+ is developed for faster and productive manual sheet welding for ferrous and nonferrous materials. With this process, you can weld in any position and also down hand, even with a wide gap or varying gap tolerances. Weld pool control is excellent and the amount and size of spatters is reduced. WiseThin+ even has 25% lower heat input than normal MIG/MAG welding, reducing material distortion and post weld rework.

The process offers excellent welding characteristics in plate thicknesses 0.8 - 3.0 mm, even with  $CO_2$  shielding gas. Welding speed is higher than in traditional short arc welding. Refinement of the process is based on accurate and real-time voltage measurement and filler wire droplet detachment. Thus, droplet transfer to the weld pool is soft and controlled.

#### **BENEFITS**

- Higher welding speed than in traditional shot arc welding
- · High quality welds, reduced post weld rework
- Lower heat input and thus also less deformation
- Decreased amount and size of spatters
- Stable arc for positional welding for thicker plate thicknesses
- Excellent arc ignition for tack and intermittent welds
- Savings in welding costs as you get mixed gas welding characteristics with pure  ${\rm CO}_2$
- · Downhand and all positional welding
- Easy to make short welds because of accurate arc control
- Expands the parameter window and thus reduces the need to use smaller wire diameters
- Soft and pleasant arc characteristics
- Easy to use

20

Suitable for brazing



### Ordering code Description WiseThin+ AX50000 WiseThin+ R

#### WiseRoot+




WiseRoot+ is an optimized short-circuiting process for root pass welding without backing. The process is highly effective, being significantly faster than stick (MMA), TIG and standard MIG/MAG short arc welding, yet producing high-quality welds. Welding fixed pipes is possible in any position and the groove angle can even be reduced by 40%, depending on the application.

A stable and efficient arc resulting in excellent weld quality is enabled through precise realtime voltage measuring, current control and just in time filler metal droplet releasing. Filler metal transfer is smooth and spatter-free.

#### **BENEFITS**

- Increases welding speed compared to MMA, TIG and standard MAG short arc welding
- Gives the possibility to reduce groove volume
- Allows wide range of root gaps and faces without incomplete or excessive penetration
- Easier to learn welding technique
- No need for backing ring
- Less spatter
- Allows welding of fixed pipes in all positions
- Allows welding of rotated pipes
- Allows welding with long cables
- Processes can be used with different materials; steel, stainless steels and high alloyed steels
- In WiseRoot+ excellent arc characteristic also with CO<sub>2</sub>
- Wide selection of wire diameters (0.8–1.2)



|           | Ordering code | Description |
|-----------|---------------|-------------|
| WiseRoot+ | AX40000       | WiseRoot+ R |

#### WiseSteel



WiseSteel is a MAG welding process developed by Kemppi for the purpose of welding structural steels. The process can be used to weld solid mild steel and metal-cored filler wires of different strength grades using Ar + 8-18% CO<sub>2</sub> shielding gas

#### **BENEFITS**

22

- Easier weld pool control in the PF position and precise heat input control on the weld pool sides, enabling higher travel speeds
- Less welding spatter and higher travel speed compared to standard globular arc welding
- High-quality welds with regular fish scale pattern in globular transfer mode
- In spray transfer mode, the welding speed increases and heat input decreases compared to standard spray arc welding because of precise micropulsing of the arc





### Reduced Gap Technology (RGT) solution




Reduced Gap Technology (RGT) solution includes: WisePenetration+

Reducing the groove angle can add significantly to the efficiency and productivity of welding of heavy metal structures. Reduced Gap Technology (RGT) allows for reliable and efficient narrow gap welding with no need for special equipment or accessories for material thicknesses of up to 30 mm. RGT combines intelligent arc control with Kemppi's high-tech power source, wire feeder and mechanization equipment.

#### **EXAMPLE BENEFITS**

- 20° Groove angle instead of 45°-60°
- 38% savings in arc time
- 25% savings in filler material
- 5 weld passes needed instead of 7



|           | Ordering code | Description |
|-----------|---------------|-------------|
| WiseSteel | AX10000       | WiseSteel R |

|     | Ordering code | Description        |
|-----|---------------|--------------------|
| RGT | AX20000       | WisePenetration+ R |

### MAX Speed



MAX Speed increases welding travel speed by up to 70% \* compared to traditional pulse or spray arc processes. MAX Speed produces clean, high-quality weld seams, which effectively reduces labor time and welding costs. MAX Speed is designed for steel and stainless steel welding applications in the PA and PB positions.

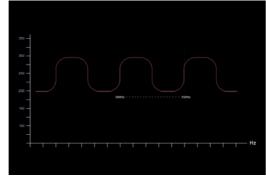
\* Maximum travel speeds measured in automated and semi-automated Ss applications. Speed reductions apply in manual welding applications and Fe material.

#### **BENEFITS**

24

- Up to 70%\* higher welding speed compared traditional pulse or spray arc process
- Clean and high-quality welds reduce the amount of aftertreatment and save in welding production costs
- For steel and stainless steel applications
- Optimal fillet welds with 3-8 mm plate thicknesses
- For downhand welding applications (PB and PA positions)





### Ordering code Description MAX Speed AX70000 MAX Speed R

#### **MAX Position**

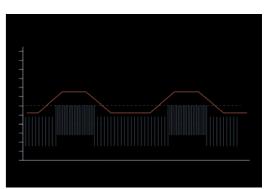


MAX Position helps to manage the gravitational effects on a molten weld pool. Improving control and confidence when working in position, MAX Position is excellent when filling and capping in steel, stainless steel and aluminum applications in the PF position.

#### **BENEFITS**

- Enables easier position welding
- For steel, stainless steel, and aluminum applications
- Optimized for vertical up fillet welds with 4-12 mm plate thicknesses
- Easy to use and adjust
- No weaving or triangle technique needed
- Excellent weld pool control
- Visually impressive and high-quality welds





|              | Ordering code | Description    |
|--------------|---------------|----------------|
| MAX Position | AX60000       | MAX Position R |

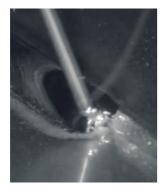
### MAX Cool

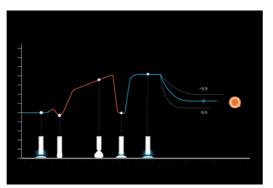



MAX Cool lowers heat input by up to 32%, improving control where excessive temperatures negatively impact weld pool stability and increase joint distortion. MAX Cool is ideal for a variety of applications, including thin sheet fabrication, root welding, gap bridging and joining thin extruded sections in solid Fe, Ss, CuAl8 and CuSi3 filler materials.

#### **BENEFITS**

- Up to 32% reduced heat input compared to traditional pulse or short arc process
- Tolerates bigger air gaps
- No need for backing in butt joints
- Excellent weld pool control with a thin sheet and root pass welding
- For steel, stainless steel, and MIG brazing applications
- $\bullet$  For thin sheet and root pass welding
- Optimal for 1-3mm thin sheet, also root pass for thicker plates











# **AX MIG Welder**

### Ensure repeatable high-quality welds

The AX MIG Welder is a welding solution that is easy and fast to integrate with robotic systems. It enables automated, 24/7 high-performance welding with an intuitive user interface to increase productivity and ensure top-notch welding quality.

AX MIG Welder is a modular system that works with any X5 power source model. Ensure easy access for maintenance and perfect integration with any kind of automated welding solutions.

The robot connectivity module (RCM) allows for multiple integration options. Use any fieldbus or analog interface for seamless communication between a robot or other automation device and the power source.



### SIMPLE INTEGRATION, FAST SETUP

After a few hours of setup work, the AX MIG Welder is ready for welding.



#### **EASE OF USE**

Clear and simple, web browser based user interface with Weld Assist guidance tool for up to 60% faster setup of optimal welding parameters



#### HIGH PERFORMANCE, LOW MAINTENANCE

430 A @ ED 100% and MAX & Wise welding processes elevate productivity.

Robot Connectivity module wire spool holder

### 1 POWER SOURCE



Experience next-generation industrial welding with X5 power source for steel, stainless steel, and aluminum welding applications. Designed and manufactured in Finland, X5 is developed in collaboration with professional welders so that every detail has been refined to meet the high requirements of true welding experts. Available in 400A and 500A models for synergic and pulse MIG/MIG welding. X5 power source is a versatile arc welding powerhouse built with energy-efficient inverter technology.

#### **TECHNICAL SPECIFICATIONS**

| X5 Power Source                       |                                | 400                  | 400 PULSE           | 400 PULSE+          | 400MV PULSE+                                  |
|---------------------------------------|--------------------------------|----------------------|---------------------|---------------------|---|
| Ordering code                         |                                | X5110400000          | X5110500000         | X5100400000         | X5100400100                                   |
| Mains connection voltage 3 ph ~ 50/60 | Hz                             | 380460 V ±10 %       | 380460 V ±10 %      | 380460 V ±10 %      | 220230 V ±10 %,<br>380460 V ±10 %             |
| Output at +40 °C                      | 40 % ED<br>60 % ED<br>100 % ED | -<br>400 A<br>350 A  | -<br>400 A<br>350 A | -<br>400 A<br>350 A | 400 A @ 220230 V<br>400 A @ 380460 V<br>350 A |
| Welding current and voltage range     | MIG                            | 15 A/12 V 400 A/42 V | 15 A/10 V 400 A/50V | 15 A/10 V 400 A/50V | 15 A/10 V 400 A/45V                           |
| Operating temperature range           |                                | -20+40 °C            | -20+40 °C           | -20+40 °C           | -20+40 °C                                     |
| Storage temperature range             |                                | -40+60 °C            | -40+60 °C           | -40+60 °C           | -40+60 °C                                     |
| EMC class                             |                                | А                    | А                   | А                   | А   |
| Degree of protection                  |                                | IP23S                | IP23S               | IP23S               | IP23S   |
| External dimensions L x W x H         |                                | 750 x 263 x 456 mm   | 750 x 263 x 456 mm  | 750 x 263 x 456 mm  | 750 x 263 x 456 mm                            |
| Weight without accessories            |                                | 39.0 kg              | 39.5 kg             | 39.5 kg             | 39.5 kg                                       |

| X5 Power Source                       |                     | 500                  | 500 PULSE            | 500 PULSE+           |
|---------------------------------------|---------------------|----------------------|----------------------|----------------------|
| Ordering code                         |                     | X5110500000          | X5130500000          | X5100500000          |
| Mains connection voltage 3 ph ~ 50/60 | Hz                  | 380460 V ±10 %       | 380460 V ±10 %       | 380460 V ±10 %       |
| Output at +40 °C                      | 60 % ED<br>100 % ED | 500 A<br>430 A       | 500 A<br>400 A       | 500 A<br>400 A       |
| Welding current and voltage range     | MIG                 | 15 A/10 V 500 A/47 V | 15 A/10 V 500 A/50 V | 15 A/10 V 500 A/50 V |
| Operating temperature range           |                     | -20+40 °C            | -20+40 °C            | -20+40 °C            |
| Storage temperature range             |                     | -40+60 °C            | -40+60 °C            | -40+60 °C            |
| EMC class                             |                     | А                    | А                    | А                    |
| Degree of protection                  |                     | IP23S                | IP23S                | IP23S                |
| External dimensions L x W x H         |                     | 750 x 263 x 456 mm   | 750 x 263 x 456 mm   | 750 x 263 x 456 mm   |
| Weight without accessories            |                     | 39.5 kg              | 39.5 kg              | 39.5 kg              |



#### STAND FOR POWER SOURCE

Ordering code X5701050000 For easy transport and keeping floor free under welder

### 2 COOLING UNIT



Quick to assemble X5 Cooler with Auto/ON/OFF operation. Easy to fill up and check the coolant level. Dynamic cooling reduces electrical power consumption and noise levels. Cooling unit has an adjustable flow sensor and filter to ensure continuous cooling.

#### **TECHNICAL SPECIFICATIONS**

|  | X5 Cooler 1400            |
|--|---------------------------|
| Ordering code  | X5620000000               |
| Cooling power at 1 l/min                               | 1,4 kW                    |
| Recommended coolant                                    | MGP 4456 (Kemppi mixture) |
| Tank volume  | 31                        |
| Operating temperature range (with recommended coolant) | -10+40 °C                 |
| Storage temperature range                              | -40+60 °C                 |
| EMC class  | A                         |
| Degree of protection (when mounted)                    | IP23S                     |
| Weight without accessories                             | 15 kg                     |

#### **COOLING LIQUID**

| Ordering code | SP9810765 | MGP 4456, 10 liter can |  |
|---------------|-----------|------------------------|--|

AX MIG Welder

AX MIG Welder

### 3 WIRE FEEDER



The R500 Wire Feeder is a durable and powerful 4-wheel wire feed system with two motors designed to work seamlessly with the AX MIG Welder. A separate attachment bracket is required for mounting the wire feeder on a robot.

Integrated functionalities:

- Gas test button
- Wire inch forward and backward buttons
- Integrated gas flow sensor (R500+ model only)
- Min. flow rate monitoring (R500+ model only)
- Compressed air blow valve for gun cleaning

#### **TECHNICAL SPECIFICATIONS**

|                                    | R500 Wire Feeder EUR | R500 Wire Feeder EUR+ |
|------------------------------------|----------------------|-----------------------|
| Ordering code                      | RX20150025L          | RX21150025L           |
| Wire feed mechanism                | 4-roll, two motors   | 4-roll, two motors    |
| Wire feed speed adjustment         | 0.5-25 m/min         | 0.5-25 m/min          |
| Gun connection                     | Euro                 | Euro                  |
| Filler wire sizes (Fe solid)       | 0.8-1.6 mm           | 0.8-1.6 mm            |
| Filler wire sizes (Fe cored)       | 1.0-1.6 mm           | 1.0-1.6 mm            |
| Filler wire sizes (Ss)             | 0.8-1.6 mm           | 0.8-1.6 mm            |
| Filler wire sizes (Al)             | 1.0-2.4 mm           | 1.0-2.4 mm            |
| Filler wire sizes (CuSi)           | 0.8–1.2 mm           | 0.8–1.2 mm            |
| Operating voltage (safety voltage) | 48 V DC              | 48 V DC               |
| Operating temperature range        | -20+40 °C            | -20+40 °C             |
| External dimensions LxWxH          | 374 x 234 x 183      | 374 x 234 x 183       |
| Weight (no accessories)            | 6,15 Kg              | 6,75 Kg               |
| Degree of protection               | IP21S                | IP21S                 |
| EMC class                          | А                    | A                     |
| Storage temperature range          | -40+60 °C            | -40+60 °C             |

#### 3.1 WIRE FEED ROLL KITS



FE = Mild Steel
SS = Stainless Steel
AL = Aluminium
U = U Groove
V = Plain V Groove
VK = Knurled V Groove

HD = Heavy Duty kit (contains metal feed rolls)

MC/FC = Metal/Flux Cored

= Trapezoid Groove

#### Front guide tube length is optimized for Binzel robotic welding guns.

| Ordering code | Description              | Ordering code | Description           |
|---------------|--------------------------|---------------|-----------------------|
| F000367       | FE (MC/FC) V0,8 - 0,9    | F000382       | SS,CU (FE) V2,4       |
| F000368       | FE (MC/FC) V1,0          | F000383       | SS (FE) V0,8 - 0,9 HD |
| F000369       | FE (MC/FC) V1,2          | F000384       | SS (FE) V1,0 HD       |
| F000370       | FE (MC/FC) V1,4          | F000385       | SS (FE) V1,2 HD       |
| F000371       | FE (MC/FC) V1,6          | F000386       | SS (FE) V1,6 HD       |
| F000372       | FE (MC/FC) V0,8 - 0,9 HD | F000387       | MC/FC VK1,0           |
| F000373       | FE (MC/FC) V1,0 HD       | F000388       | MC/FC VK1,2           |
| F000374       | FE (MC/FC) V1,2 HD       | F000389       | MC/FC VK1,4 - 1,6     |
| F000375       | FE (MC/FC) V1,6 HD       | F000390       | MC/FC VK1,0 HD        |
| F000376       | SS,CU (FE) V0,8 - 0,9    | F000391       | MC/FC VK1,2 HD        |
| F000377       | SS,CU (FE) V1,0          | F000392       | MC/FC VK1,4 - 1,6 HD  |
| F000378       | SS,CU (FE) V1,2          | F000393       | AL U1,0               |
| F000379       | SS,CU (FE) V1,4          | F000394       | AL U1,2               |
| F000380       | SS,CU (FE) V1,6          | F000395       | AL U1,4               |
| F000381       | SS,CU (FE) V2,0          | F000396       | AL U1,6               |

For Dinse robotic welding guns there is a separate plastic guide tube out. For details – see table below.

| Ordering code | Description                       |
|---------------|-----------------------------------|
| SP011443      | GUIDE TUBE OUT 0,8 - 0,9 / 112 WH |
| SP011445      | GUIDE TUBE OUT 1,0 / 112 RD       |
| SP011769      | GUIDE TUBE OUT 1,2 / 112 OG       |

#### **3.2** WIRE FEEDER MOUNTING BRACKETS



Brackets for mounting R500 wire feeder on the robot's 3rd axis.

The set consists of two parts: top and bottom.

Top bracket is designed for the wire feeder – 2 versions.

Bottom bracket is designed for specific robot model.

Order code includes metal plates, insulation rings and screws. Screws for robot's 3rd axis are not included.

#### Top bracket models

| Ordering code | Description                   | Additional info              |
|---------------|-------------------------------|------------------------------|
| SP801149      | R500 WireFeeder Bracket short | Needed with HW robot (T1/T3) |
| SP801150      | R500 WireFeeder Bracket long  | Needed with HW robot (T1/T3) |

#### **Bottom bracket models**

You can select a robot-specific bracket (bottom bracket) from the Kemppi configurator. Use the following QR code:



### 4 ROBOT CONNECTIVITY MODULE



The RCM is the heart of the robotic welding system. It is responsible for the automation's fieldbus connection, WeldEye connection, user interface (WebUI), touch sensing and many other features of a robot station. Includes LAN and WLAN connectivity. The user interface is web-based which can be used with any device with a web browser. The user interface is compatible with mobile, tablet, PC and laptop.

| Ordering code | Description                  | Additional info              |
|---------------|------------------------------|------------------------------|
| RX 301 000000 | Robotic Connectivity Module  | LAN connection               |
| RX 311 000000 | Robotic Connectivity Module+ | LAN & WLAN (WiFi) connection |

#### **4.1** FIELDBUS INTERFACE MODULE



Fieldbus communication between power source and robot controller is enabled with modules. The protocol can be chosen based on customer preference.

The most commonly used is Ethernet IP. KUKA and Beckhoff use Ethercat. Profinet&Profibus is typical for Siemens and Modbus is being used for instance in Universal Robot. DeviceNet is a typical network protocol in older systems.

| Ordering code | Description            |  |
|---------------|------------------------|--|
| RX 701 1200   | M40 EtherNet/IP RJ45 2 |  |
| RX 702 1200   | M40 PROFINET RJ45 2    |  |
| RX 703 1200   | M40 EtherCAT RJ45 2    |  |
| RX 704 1200   | M40 Modbus TCP RJ45 2  |  |
| RX 705 4100   | M40 PROFIBUS D89 1     |  |
| RX 706 3100   | M40 DeviceNet 1        |  |
| RX 707 2200   | M40 DeviceNet M12 2    |  |

### **5** INTERCONNECTION CABLES



The interconnection cable set contains several cables and hoses. The cable set is used for delivering the welding power, shielding gas, cooling liquid, and control signals from the welding power source to the wire feeder.

The interconnection cable set includes a voltage sensing cable which is needed with the "+ model" of X5 power sources.



#### **5.1** GAS COOLED CABLE SETS

| Ordering code | Description               | Additional info                                |
|---------------|---------------------------|--|
| 6260458       | ROBOT 70-5-GH CABLE SHOE  | Set rubber protected                           |
| 6260449       | ROBOT 70-10-GH CABLE SHOE | Set not protected, optional ZB sold separately |
| 6260484       | ROBOT 70-15-GH CABLE SHOE | Set not protected, optional ZB sold separately |
| 6260480       | ROBOT 70-20-GH CABLE SHOE | Set not protected, optional ZB sold separately |
| 6260486       | ROBOT 95-20-GH CABLE SHOE | Set not protected, optional ZB sold separately |

#### **5.2 WATER COOLED CABLE SETS**

| Ordering code | Description               | Additional info  |
|---------------|---------------------------|--|
| 6260489       | ROBOT 70-2-WH CABLE SHOE  | Set rubber protected   |
| 6260459       | ROBOT 70-5-WH CABLE SHOE  | Set rubber protected   |
| 6260460       | ROBOT 70-10-WH CABLE SHOE | Set not protected, optional ZB sold separately                               |
| 6260481C1     | ROBOT 70-15-WH CABLE SHOE | Set not protected, optional ZB sold separately                               |
| 6260481       | ROBOT 70-20-WH CABLE SHOE | Set not protected, optional ZB sold separately                               |
| 6260487       | ROBOT 95-20-WH CABLE SHOE | Set not protected, optional ZB sold separately                               |
| 6260494       | ROBOT 95-25-WH CABLE SHOE | Set not protected, optional ZB sold separately                               |
| 6260488       | ROBOT 95-40-WH CABLE SHOE | Set not protected, optional ZB sold separately. Cables delivered separately. |

#### 5.3 PROTECTION TUBES WITH ZIPPER (ZB)

| Ordering code | Description            | Additional info                     |
|---------------|------------------------|-------------------------------------|
| SP006811      | ZB PROTECTION TUBE 10M | For Gas and Water cooled cable sets |
| SP007056      | ZB PROTECTION TUBE 5M  | For Gas and Water cooled cable sets |

#### **5.4** INTERCONNECTION CABLE BRACKETS



rdering code SP008072 Metal attachment piece, two cable ties, for zipper bag

### **6** EARTH RETURN CABLE



| Ordering code | Description                               | Additional info  |
|---------------|---|--|
| 6184711       | EARTH RETURN CABLE 70 MM <sup>2</sup> 5M  | Dix connector for the power source, 5 m, 70 mm <sup>2</sup>  |
| 6184712       | EARTH RETURN CABLE 70 MM <sup>2</sup> 10M | Dix connector for the power source, 10 m, 70 $\mbox{mm}^{2}$ |
| 6184713       | EARTH RETURN CABLE 70 MM <sup>2</sup> 15M | Dix connector for the power source, 15 m, 70 mm <sup>2</sup> |

### 7 WIRE CONDUIT FOR WIRE SPOOLS

High-quality wire conduit delivers the filler wire smoothly from wire spool to wire feeder. Male connectors on both ends fit into the Kemppi feeder and Kemppi wire spool support. Order codes do not include the female snap connector for wire spool holder or wire drum. It must be ordered separately. In case of stainless steel or aluminum, a separate chili liner is required.

#### 7.1 WIRE CONDUITS (STANDARD LENGTH)



| Ordering code | Description                          |  |
|---------------|--------------------------------------|--|
| SP600535      | WIRE CONDUIT-1.8M ROBOT              |  |
| SP600536      | WIRE CONDUIT-3.0M ROBOT              |  |
| SP800803      | WIRE CONDUIT-4.0M ROBOT              |  |
| SP600537      | WIRE CONDUIT-5.0M ROBOT              |  |
| SP600686      | WIRE CONDUIT-8.0M ROBOT              |  |
| SP600731      | CHILI LINER FOR SS AND AL-8.0M ROBOT |  |

#### 7.2 WIRE CONDUIT FOR WIRE DRUMS

Alternative solution for wire conduit when distance between wire feeder and wire drum is greater than 5 meters.

Note: When ordering SP6007xx with the desired length, you also need snap connectors: two male (W005197) and one female (W005189).

#### 7.2.1 WIRE CONDUITS (CUSTOM LENGTH)



| Ordering code | Description              | Additional info |
|---------------|--------------------------|-----------------|
| SP600780      | WIRE CONDUIT-10.0M ROBOT |                 |
| SP600781      | WIRE CONDUIT-15.0M ROBOT |                 |
| SP600782      | WIRE CONDUIT-20.0M ROBOT |                 |
| SP600783      | WIRE CONDUIT-30.0M ROBOT |                 |

#### 7.2.2 SNAP CONNECTOR FOR WIRE CONDUIT (MALE)



Ordering code W005197 Male connector for wire conduit, two pieces needed per conduit

#### 7.2.3 SNAP CONNECTOR FOR DRUM OR SPOOL HOLDER (FEMALE)



ing code W005189 Female connector for the wire drum or spool holder

### **8** WIRE SPOOL HOLDER



Suitable for standard 15 kg wire spool. NOTE: Female connector for wire conduit not included. Must be ordered separately.

| Ordering code | Description              | Additional info   |
|---------------|--------------------------|-------------------|
| W007628       | WIRE SPOOL SUPPORT RIGHT | Wire spool holder |
| W007629       | WIRE SPOOL SUPPORT LEFT  | Wire spool holder |

#### 8.1 PROTECTIVE COVER FOR WIRE SPOOL HOLDER



Ordering code SP007940 Plastic cover for wire spool holder

#### 8.2 FLOOR STAND FOR WIRE SPOOL HOLDER



Ordering code W007356 Floor stand for wire spool holder

AX MIG Welder

AX MIG Welder



# System configurations

AX MIG Welder is the state-of-the-art solution for robotic arc welding, ideal for integration with any robot brand. It is a complete, perfectly balanced process package that includes a power source, wire feeder, robot connectivity module and cooling unit. The equipment is designed to meet the highest Kemppi standards, which guarantee reliable welding performance with no compromises.

The AX system allows for many different system configurations for different applications. Follow configuration guidelines (presented in the tables below) to access all the features of each configuration option.

| Component                          | AX S                        | ynergic                     | AX                          | Pulse                       | AX P                  | ulse+                 |
|------------------------------------|-----------------------------|-----------------------------|-----------------------------|-----------------------------|-----------------------|-----------------------|
| Power source                       | X5 400                      | X5 500                      | X5 400 Pulse                | X5 500 Pulse                | X5 400 Pulse+         | X5 500 Pulse+         |
| Robot Connectivity<br>Module (RCM) | RCM+ 1)<br>RCM              | RCM+ 1)<br>RCM              | RCM+ 1)<br>RCM              | RCM+ 1)<br>RCM              | RCM+ 1)<br>RCM        | RCM+ 1)<br>RCM        |
| Wire feeder                        | R500+ <sup>2)</sup><br>R500 | R500+ <sup>2)</sup><br>R500 | R500+ <sup>2)</sup><br>R500 | R500+ <sup>2)</sup><br>R500 | R500+ <sup>2)</sup>   | R500+ <sup>2)</sup>   |
| Cooler                             | X5 1400 <sup>3)</sup>       | X5 1400 <sup>3)</sup>       | X5 1400 <sup>3)</sup>       | X5 1400 <sup>3)</sup>       | X5 1400 <sup>3)</sup> | X5 1400 <sup>3)</sup> |

- 1) RCM+ incl.: WLAN (WiFi) connectivity
- <sup>2)</sup> R500+ incl.: gas flow sensor, air blow valve, arc voltage measurement cable connections for WiseRoot+ and WiseThin+

In addition to a power source, robot connectivity module, wire feeder and cooling unit, there are more products needed, such as a robotic welding gun, interconnection cables and other accessories. For more details check: configurator.kemppi.com

The advanced AX MIG Welder uses the MAX and Wise processes and functions. These were developed for challenging applications and demanding production targets to increase productivity and enhance welding quality. MAX and Wise special welding processes help to make the seemingly impossible, possible.

| Special Welding Process / Function | AX Synergy | AX Pulse | AX Pulse+ |
|------------------------------------|------------|----------|-----------|
| MAX Speed                          | •          | •        | •         |
| MAX Cool                           | •          | •        | •         |
| MAX Position                       |            | •        | •         |
| WiseSteel                          | •          | •        | •         |
| WiseFusion                         | •          | •        | •         |
| WisePenetration+                   | •          | •        | •         |
| WiseThin+                          |            |          | •         |
| WiseRoot+                          |            |          | •         |

Note: All these welding curves were optimized for robotic welding.

You can select best possible configuration using Kemppi configurator. Use following QR code:



<sup>3)</sup> X5 1400 incl.: filter, adjustable flow sensor



# CONFIGURATION EXAMPLE #1 AX STEEL

Non-alloy steels are still widely used in industrial production. Currently, production of details made of mild steel can be even faster thanks to the use of robotic stations.

Moreover, it's also possible due to the use of special highly efficient welding processes implemented into welding equipment, as well as the possibility of continuous development of these units by uploading new welding curves allowing for even greater efficiency while maintaining high-quality.

#### **Typical industry segments:**

- shipbuilding
- offshore
- general industry
- machine manufacturing
- containers manufacturing

Example of AX MIG Welder configuration for steel welding (for reference only):

| Device Pack               |             | AX 500 FE  |
|---------------------------|-------------|--|
| Power Source              | X5110500000 | X5 500 Power Source                                |
| Cooler                    | X5620000000 | X5 Cooler 1400                                     |
| Wire Feeder               | RX20150025L | R500 Euro Wire Feeder                              |
|                           | F000373     | FE (MC/FC) V1.0 HD                                 |
|                           | SP800714    | WF Bracket ABB IRB 1600 ID                         |
|                           | W022035     | R500 Wire Feeder Bracket, Long                     |
| Robot Connectivity Module | RX311000000 | RCM+   |
|                           | RX7011200   | M40 EtherNet/IP RJ45 2                             |
| Interconnection Cable     | 6260459     | Robot 70-5-WH Cable shoe                           |
| Wire Conduit              | SP600535    | Wire conduit-1.8M Robot                            |
| Spool                     | W005189     | Female connector for the wire drum or spool holder |
|                           | W007629     | Wire Spool Support, Left                           |
|                           | SP007940    | Plastic cover for wire spool holder                |
|                           | W007356     | Floor stand for wire spool holder                  |
| Cable Assembly            | SP600721    | Cable Assembly T1 W ABB IRB 1660ID Euro            |
|                           | SP600725    | Steel Liner 1,6/4,6 2M Robot Eu                    |
| Flange                    | SP600581    | Flange T1 ABB IRB 1600 ID                          |
| Gun Mount                 | SP600588    | Robot Gun Mount T1 W                               |
| Gun Neck                  | SP600551B   | Gun Neck 500-W 22°, Short                          |

Note: For robotic welding guns and accessories – please see Kemppi "Robotic Welding Gun" product catalogue.

Welding software may be chosen from a wide range of welding curves (incl. Max and Wise processes and functions), depending on applications and production targets, in relation to used hardware configuration.











System configurations

System configurations



# CONFIGURATION EXAMPLE #2 AX STAINLESS STEEL

The share of stainless steel in industrial production grows constantly. It is a more demanding material than mild steel, but thanks to keeping production regimes, which is much easier in robotic applications, welding of stainless steels is now extremely efficient.

The use of advanced welding equipment in robotic stations enables quick and flexible adjustment of the station to accommodate constant changes of steel grade and higher quality requirements. Welding equipment with implemented monitoring of welding parameters is a key factor in the development of this industry.

#### **Typical industry segments:**


- food industry
- chemical industry
- process industry
- pharmaceutical industry
- pipes and pipelines

Example of AX MIG Welder configuration for stainless steel welding (for reference only):

| Device Pack               |             | AX 500 P+ SS                                       |
|---------------------------|-------------|--|
| Power Source              | X5100500000 | X5 500 PULSE+ Power Source                         |
| Cooler                    | X5620000000 | X5 Cooler 1400                                     |
| Wire Feeder               | RX21150025L | R500+ Euro Wire Feeder                             |
|                           | F000384     | SS (FE) V1.0 HD                                    |
|                           | SP800714    | WF Bracket ABB IRB 1600 ID                         |
|                           | W022035     | R500 Wire Feeder Bracket, Long                     |
| Robot Connectivity Module | RX311000000 | RCM+   |
|                           | RX7011200   | M40 EtherNet/IP RJ45 2                             |
| Interconnection Cable     | 6260459     | Robot 70-5-WH Cable shoe                           |
| Wire Conduit              | SP600535    | Wire conduit-1.8M Robot                            |
|                           | SP600731    | Chili Liner kit for Ss/Al (8m)                     |
| Spool                     | W005189     | Female connector for the wire drum or spool holder |
|                           | W007629     | Wire Spool Support, Left                           |
|                           | SP007940    | Plastic cover for wire spool holder                |
|                           | W007356     | Floor stand for wire spool holder                  |
| Cable Assembly            | SP600721    | Cable Assembly T1 W ABB IRB 1660 ID Euro           |
|                           | SP600666    | Chili Liner HP 2.0/4.7 2M Robot Eu                 |
| Flange                    | SP600581    | Flange T1 ABB IRB 1600 ID                          |
| Gun Mount                 | SP600588    | Robot Gun Mount T1 W                               |
| Gun Neck                  | SP600551B   | Gun Neck 500-W 22°, Short                          |
|                           |             |  |

Note: For robotic welding guns and accessories – please see Kemppi "Robotic Welding Gun" product catalogue.

Welding software may be chosen from a wide range of welding curves (incl. Max and Wise processes and functions), depending on applications and production targets, in relation to used hardware configuration.











System configurations

System configurations



# CONFIGURATION EXAMPLE #3 AX ALUMINUM

Aluminum is a more and more common material used in production. It acts as a lightweight alternative to steel as it provides a better strength-to-weight ratio and corrosion resistance.

But this material does not behave like steel in welding applications, especially because of its high thermal conductivity and low melting point.

Efficient and high-quality aluminum welding largely depends on the right equipment and the right welding curves. These elements are very important in automated welding.

#### **Typical industry segments:**

- boat & ship building
- (e-)transportation
- trailers
- automotive
- wheel frames
- battery cell cooling

Example of AX MIG Welder configuration for aluminum welding (for reference only):

| X5620000000<br>RX21150025L | X5 500 PULSE+ Power Source X5 Cooler 1400 R500+ Euro Wire Feeder   |
|----------------------------|--|
| RX21150025L                |  |
|                            | R500+ Euro Wire Feeder   |
| 2000202                    |  |
| 000393                     | AL U1.0  |
| SP800714                   | WF Bracket ABB IRB 1600 ID   |
| V022035                    | R500 Wire Feeder Bracket, Long   |
| RX311000000                | RCM+   |
| RX7011200                  | M40 EtherNet/IP RJ45 2   |
| 5260459                    | Robot 70-5-WH Cable shoe   |
| SP600535                   | Wire conduit-1.8M Robot  |
| SP600731                   | Chili Liner kit for Ss/Al (8m)   |
| V005189                    | Female connector for the wire drum or spool holder   |
| V007629                    | Wire Spool Support, Left   |
| SP007940                   | Plastic cover for wire spool holder  |
| V007356                    | Floor stand for wire spool holder  |
| SP600721                   | Cable Assembly T1 W ABB IRB 1660 ID Euro   |
| SP600666                   | Chili Liner HP 2.0/4.7 2M Robot Eu   |
| SP600581                   | Flange T1 ABB IRB 1600 ID  |
| SP600588                   | Robot Gun Mount T1 W   |
| SP600551B                  | Gun Neck 500-W 22°, Short  |
|                            | P800714 //022035 X311000000 X7011200 260459 P600535 P600731 //005189 //007629 P007940 //007356 P600721 P600666 P600581 P600588 |

Note: For robotic welding guns and accessories – please see Kemppi "Robotic Welding Gun" product catalogue.


Welding software may be chosen from a wide range of welding curves (incl. Max and Wise processes and functions), depending on applications and production targets, in relation to used hardware configuration.











### **Contact information**

#### **Kemppi Oy**

### Head office, production, distributor and domestic sales

P.O. Box 13 (Kempinkatu 1) 15801 LAHTI FINLAND

Tel. +358 3 899 11

#### **Kemppi Australia Pty Ltd**

Unit 2, 463 Victoria Street Wetherill Park NSW 2164 Sydney AUSTRALIA

Tel. +61 2 8785 2000 e-mail: sales.au@kemppi.com

#### Kemppi Benelux B.V.

Minervum 7284 4817 ZM Breda THE NETHERLANDS Tel. +31 76 571 7750 e-mail: sales.nl@kemppi.com

#### Kemppi Benelux B.V.

BELGIUM

Tel. +32 15 212 880 e-mail: sales.nl@kemppi.com

#### **Kemppi Danmark A/S**

Literbuen 9
2740 Skovlunde
DENMARK
Tel. +45 4494 1677
e-mail: sales.dk@kemppi.com

#### **Kemppi France S.A.S**

65 Avenue de la Couronne des Prés 78681 Épône Cedex FRANCE Tel. + 33 (0) 1 30 90 04 40 e-mail: vente.fr@kemppi.com

#### Kemppi GmbH

Perchstetten 10 35428 Langgöns GERMANY Tel. +49 6403 7792 0 e-mail: sales.de@kemppi.com

### **Kemppi India Private Limited**

Lakshmi Towers
New No. 2/770, First Main Road
Kazura Garden, Neelankarai
Chennai—600 041
Tamil Nadu
INDIA
Tel. +91 7338744500

### Kemppi Italy S.R.L

e-mail: sales.india@kemppi.com

Via Del Lavoro 8
36020 Castegnero, Italia
ITALY
Tel. +39 0444739850
sales.it@kemppi.com

#### Kemppi Norge A/S

Danholmen 19
3115 Tønsberg
Postboks 2151, Postterminalen
3103 Tønsberg
NORWAY
Tel. +47 33 34 60 00
e-mail: sales.no@kemppi.com

#### Kemppi Sp. z o.o.

ul. Kolonijna 3 03-565 Warszawa POLAND Tel. +48 22 7815301 e-mail: info.pl@kemppi.com

#### **Kemppi Sverige AB**

Kung Hans väg 3 19268 Sollentuna SWEDEN Tel. +46-8-590 783 00 e-mail: sales.se@kemppi.com

#### Kemppi (U.K) Ltd.

Martti Kemppi Building
Priory Business Park
Fraser Road
Bedford, MK44 3WH
UNITED KINGDOM
Tel. +44 845 6444201
e-mail: sales.uk@kemppi.com

#### Kemppi Welding Technology (Beijing) Co., Ltd.

5/F, Building #29, No.18,13th Kechuang Street, VPark, BDA Beijing, 100176 Beijing CHINA Tel. +86 10 6787 6064 e-mail: sales.cn@kemppi.com

| - |  |
|---|--|
|   |  |
|   |  |
|   |  |
|   |  |
|   |  |
|   |  |
|   |  |
|   |  |
|   |  |
|   |  |
|   |  |
|   |  |
|   |  |
|   |  |
|   |  |
|   |  |
|   |  |
|   |  |
|   |  |
|   |  |
|   |  |
|   |  |
|   |  |
|   |  |
|   |  |
|   |  |
|   |  |
|   |  |
|   |  |
|   |  |
|   |  |
|   |  |
|   |  |
|   |  |
|   |  |
|   |  |
|   |  |
|   |  |

49



# Designed for welders

#### Kemppi is the design leader of the arc welding industry.

We are committed to boosting the quality and productivity of welding by continuous development of the welding arc and by working for a greener and more equal world. Kemppi supplies sustainable products, digital solutions, and services for professionals from industrial welding companies to single contractors. The usability and reliability of our products is our guiding principle.

We operate with a highly skilled partner network covering over 70 countries to make its expertise locally available. Headquartered in Lahti, Finland, Kemppi employs close to 800 professionals in 16 countries and has a revenue of 195 MEUR in 2022.

www.kemppi.com in f 🖸 🖸 🔞 🚳











